

OR Technology

X-ray system with Bucky table and wall stand

**Amadeo R-DR** 

Universal X-ray system for confined spaces

For X-rays from head to toe on lying, sitting or standing patients

Large floating table top with high load-bearing capacity (for patients with larger body circumference)

**Easy handling** 

X-ray software included for image acquisition and diagnostics incl. cloud connection



## System benefits

**Optimal** for small rooms – fully operational even in confined spaces (>7.20 m²)

**Complete:** X-ray images from head to toe – X-ray images of the skull, thorax, pelvis, skeleton and extremities can be taken on a lying patient as well as on a sitting or standing patient.

**Simple:** convenient, problem-free operation thanks to functional design – X-ray tube and Bucky tray can be lowered down to the ground

**Time-saving:** No additional effort required for rotating the detector (when using a 43 x 43 cm detector) – no tedious turning for landscape or portrait shots

**Efficient:** integration into your existing patient management system – patient data at the push of a button

**Excellent:** high-quality X-ray detector based on a caesium iodide (CsI) scintillator – top image quality even at low X-ray doses

**User-friendly:** Self-explanatory Or Technology acquisition software *ORmed* including special measurement functions that can be used free of charge

**Fast:** shortly after taking the shot (6 - 8 seconds), the X-ray image is already available for viewing and diagnostic evaluation

**Cleverly designed:** integrated X-ray positioning guide helps choose the perfect positioning for each examination including helpful photos, videos and correct X-rays images

**Accessibility:** integrated diagnostic software offers a worldwide, fast and cost-effective information exchange (via cloud or email)

**One of a kind:** safe and quick registration of emergency patients and user-defined macros for recurring examinations, e.g. thorax screenings



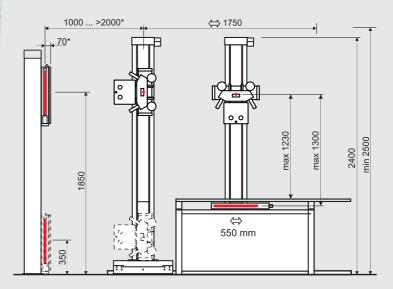


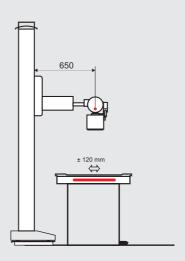
## Measurements

Tabletop dimensions: 2,200 x 810 mm

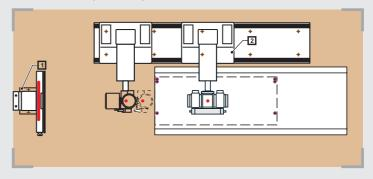
Tabletop dimensions: Covered surface with

LNG & TRNS movements: 3,300 x 1050 mm Irradiated surface under table: 980 x 430 mm





Min floor space requirement: 1800 x 4000 (7.20 m²)



# Advantages of professional acquisition software

[manufactured by OR Technology]

- Modern graphical user interface (GUI) adaptable to almost any language, **touchscreen** operation – to ensure quick and efficient work and a smooth workflow
- Capture patient data via DICOM Worklist,
  BDT/GDT, HL7 or other protocols data may also be captured manually
- Use DICOM Procedure Codes to transfer all relevant examination data directly from the connected patient management system (HIS/RIS)
- Freely configurable body parts with more than
  400 projections and numerous possible adjustments already included
- Safe and fast registration of emergency
  patients allowing the user to switch between
  examinations of a patient, for instance to avoid
  having to re-position the patient frequently
- Allows the user to subsequently add images to an examination, even after that examination has been completed
- Additional special functions including Chiro Tools (diagnostic tools for efficient analyses) and tools assisting with NUCCA examinations
- User-defined macros for recurring examinations,e.g. thorax screenings
- Fully integrated radiographic positioning guide for each examination incl. comprehensive notes, photos, videos and correct X-ray images
- Option to control a digital X-ray system via wireless remote incl. display of the worklist, preview of the image taken for checking and much more





## Standard components Amadeo R-DR systems

#### 50 KW HF generator

#### X-ray table

- 4-way floating table (220 cm x 81 cm)
- Travel distances: longitudinal 120 cm, transverse 24 cm
- 215 lp/inch fixed anti-scatter grid M (Focus = 86 - 112 cm)
- Stable construction with high load capacity of the table, max. 350 kg



- Height adjustable with counterweight balance, vertical travel distance 156 cm
- 215 lp/inch fixed anti-scatter grid L (Focus = 100 180 cm)

#### X-ray Tube Stand

- Counterbalanced tube arm for smooth and easy vertical positioning
- Height-adjustable and rotatable 360°
- Travel distances: longitudinal 181 cm, vertical 165,5 cm
- Manually operated collimator with full field light visor and laser line

#### 1 x wireless CsI flat panel detector 43 cm x 43 cm $(17" \times 17")$

#### X-ray tube

- · Dual-focus rotating anode tube
- Focal spot 0.6/1.2 mm
- Tube overload protection
- Heat capacity 300 KHU

### Operation by dicomPACS®DX-R acquisition station

Mini PC with 23" touch screen monitor, 1920 x 1080 Pixel inl. the professional console software dicomPACS®DX-R with modern graphic user interface with generator control, integrated X-ray positioning guide and basic software modules:

- dicomPACS®DX-R DICOM Send SCU
- dicomPACS®DX-R DICOM Patient CD
- dicomPACS®DX-R Cognition Optimised Processing

#### Optional components

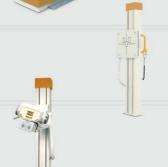
#### 2 x CsI flat panel detector 43 cm x 43 cm (17" x 17")

- 3-field ionisation chamber (AEC)
- DAP meter (Dose Area Product meter)
- Upgrade from 50 KW to 65 KW or to 80 KW
- · LWS / BWS filter
- X-ray table with 4-way floating tabletop (220 x 81 cm), motorised height-adjustable table top from 55 cm to 85 cm

#### Specifications subject to revision without notice

The editor strives to impart correct and up to date information. The provided specifications are based on current knowledge and are subject to revision without notice. This brochure is subject to correction. The editor assumes no responsibility for the information being up to date, correct and complete

All furnished logos, pictures and graphics are property of the particular company and subject to copyright of the licensor. Use, dissemination, distribution or copying of the pictures, logos or text compiled or processed by the editor is subject to our written consent. All rights reserved.











## OR Technology

www.or-technology.com | X-perts in X-ray

OR Technology (Oehm und Rehbein GmbH), 18057 Rostock, Germany, Neptunallee 7c Tel. +49 381 36 600 500, Fax +49 381 36 600 555 www.or-technology.com, info@or-technology.com

OR Technology UK: Celtic SMR Ltd., Frederick House, Hayston View, Johnston Haverfordwest, Pembrokeshire SA62 3AQ, United Kingdom

